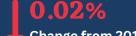
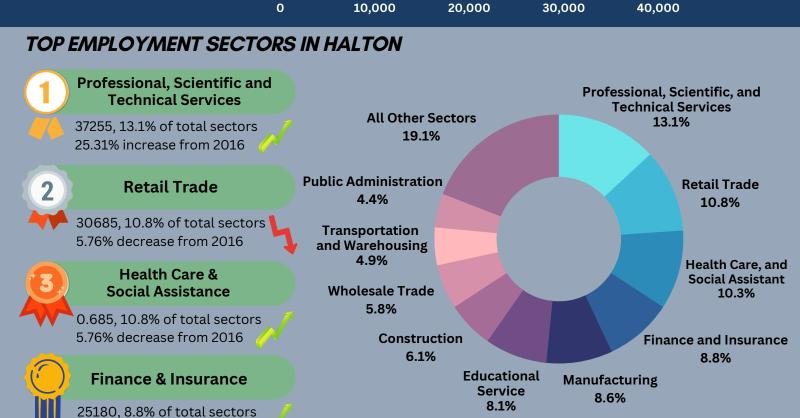
Employment in Halton











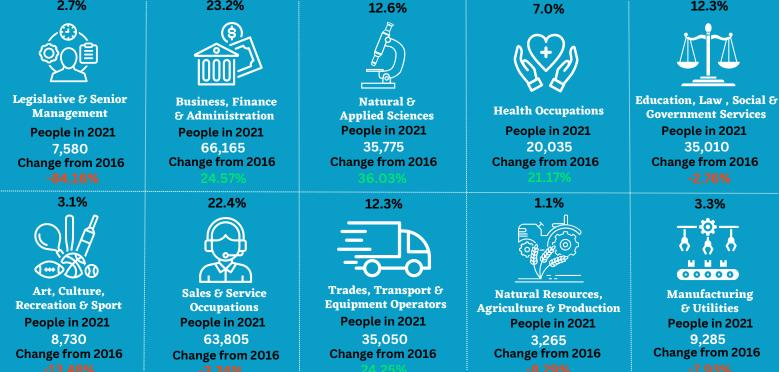
JOB DISTRIBUTION Ontario Halton BY SECTOR **ALL SECTORS ALL SECTORS** 100% Professional, Scientific and Technical Services 9.9% 13.1% 10.8% 10.5% **Retail Trade** Health Care and Social Assistance 8.8% Finance and Insurance 8.6% Manufacturing 8.1% **Educational Services** 7.5% 6.1% Construction 5.8% 3.5% ····· Wholesale Trade 4.9% **Transportation and Warehousing** 5.3% 4.4% **Public Administration** 6.4% 3.8% **Accommodation and Food Services** 4.5% 3.6% Waste Management and Remediation Services 4.3% Other Services (Except Public Administration) 3.0% 3.5% Information and Cultural Industries 2.7% 2.6% Real Estate and Rental and Leasing 2.2% Arts, Entertainment and Recreation 1.2% 1.3% **Management of Companies and Enterprises** 0.8% 0.8% Utilities 0.5% ··· Agriculture, Forestry, Fishing and Hunting ··· Mining, Quarrying, and Oil and Gas Extraction

9.93% increase from 2016

EDUCATION OF THE WORKFORCE Percentage of the population aged 25-64 years with

selected highest levels of educational attainment

Retail Trade		Education Level	2021	2016	% Change
and Social Assistance	12.6%				
ce and Insurance	5.9%	Bachelor's Degree or			
anufacturing	9.3%	Higher	50.6%	43.1%	7.5%
ational Services	7.5%				
onstruction	7.5%	University Certificate	2.6%	2.7%	-0.1%
olesale Trade	3.5%	Below Bachelor Level			
tion and Warehousing	5.3%	College, CEGEP or			
Administration	6.4%	Other Non-University	21.3%	20.1%	1.2%
tion and Food Services	4.5%	Diploma			
nt and Remediation Services	4.3%				
ccept Public Administration)	3.5%	Secondary School	17.7%	24.4%	-6.7%
and Cultural Industries	2.4%	Diploma			
and Rental and Leasing	2.2%	Apprenticeship or			
inment and Recreation	1.3%	Trades Certificate or	3.7%	4.5%	-0.8%
Companies and Enterprises	0.8%	Diploma			
Utilities	0.4%				
estry, Fishing and Hunting	1.5%	No Certificate, Diploma or Degree	4.1%	5.2%	-1.1%
, and Oil and Gas Extraction	0.5%	Diptollia of Degree			
2021 EMPLOYMENT BY OCCUPATIONS IN HALTON					



Business, Finance & Administration Trades, Transport & **Equipment Operators**

GROWTH AREAS IN OCCUPATIONS





*Traditionally includes public transit, carpooling ***Someone who is working at a specific fixed address ** Walking and cycling



Natural &



Health Occupations