Workforce Development JOB SEARCH REPORT - APRIL 2023

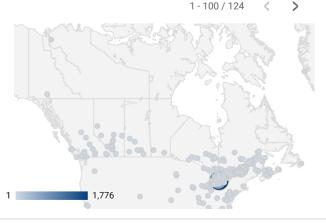
Page 1 of 2 | Who are the people looking for work?

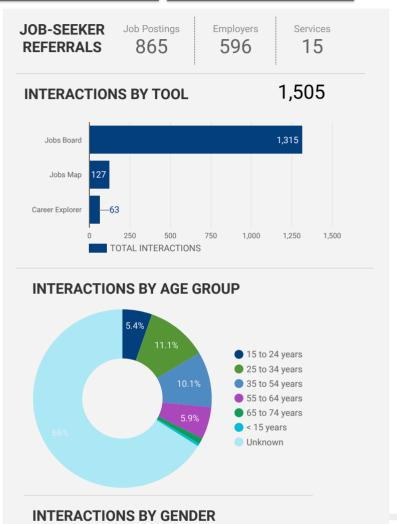
Monthly Users 538

FILTER AGE GROUP - GENDER - TOOL -

JOB SEARCH TRAFFIC BY LOCATION

	City	Users	Pageviews
1.	Toronto	95	382
2.	Mississauga	80	354
3.	Halton Hills	9	186
4.	Burlington	8	149
5.	(not set)	108	114
6.	Brampton	40	110
7.	Waterloo	3	32
8.	Milton	5	31
9.	Kitchener	3	27
10.	Caracas	1	27
11.	Vaughan	6	19
12.	Ajax	1	17
13.	Oakville	8	17
14.	Dublin	12	15
15.	Newmarket	1	15
16.	London	7	14
17.	Lagos	5	13
18.	Hamilton	9	13
19.	Trois-Rivieres	3	10
		1 - 100 / 12/	1 ()





Source:

Job search data is collected from user interactions with the job finding tools on the www.peelhaltonworkforce.ca website. Location data is collected by Google Analytics and cannot be filtered using the age range, gender or tool filters at the top of the page.







This Employment Ontario service is funded in part by the Government of Canada and the Government of Ontario.

Ce service Emploi Ontario est financé en partie par le gouvernement du Canada et le gouvernement de l'Ontario.

OtherMaleFemaleUnknown

Workforce Development JOB SEARCH REPORT - APRIL 2023

Page 2 of 2 | What kind of jobs are people looking for?

Monthly Users
538
-7.6%

FILTER

AGE GROUP

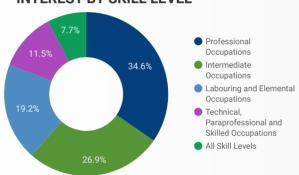
GENDER

TOOL

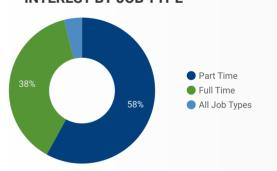
INTEREST BY SKILL TYPE



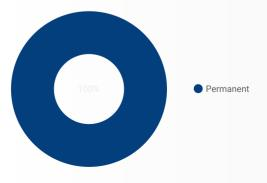
INTEREST BY SKILL LEVEL



INTEREST BY JOB TYPE



INTEREST BY JOB DURATION



TOP EMPLOYERS & AGENCIES

EMPLOYER		POSTINGS +
Kijiji Jobs		28
William Osler Health System		17
Trillium Health Partners		17
Revera		8
Mountainhill Landscape		8
Town of Oakville		7
Gordon Food Service Canada Ltd		7
Compass Group Canada		7
Halton Healthcare Services Corporation		6
Charger Logistics Inc		6
Prodigy Personnel		6
Randstad Interim Inc.		6
Sunrise Senior Living		6
Objective II Destinance of Destidence	1 - 50 / 623	3 ()

TOP OCCUPATIONS

4-DIGIT NOC CODES	POSTINGS +
Transport truck drivers	80
Administrative assistants	64
Material handlers	60
Other customer and information services represen	38
Retail salespersons	37
Light duty cleaners	30
Administrative officers	26
Social and community service workers	24
Data entry clerks	18
Home support workers, housekeepers and related	18
Construction trades helpers and labourers	18
User support technicians	17
Landscaping and grounds maintenance labourers	16
Food counter attendants, kitchen helpers and relat	15
1 - 50 / 16	58 < >