Page 1 of 2 | Who are the people looking for work?

•

Pageviews

172

Monthly Users 249 **-81.7%** 

•

Services 14

967

FILTER

City

Toronto

Peel Halton

1.

AGE GROUP

Users

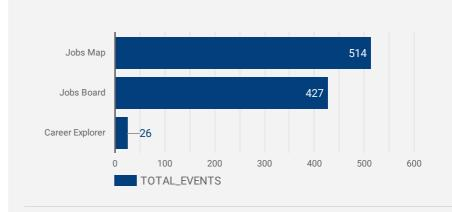
48

GENDER

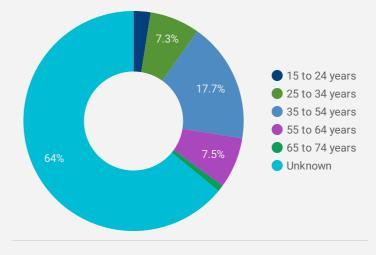
**INTERACTIONS BY TOOL** 

•

TOOL

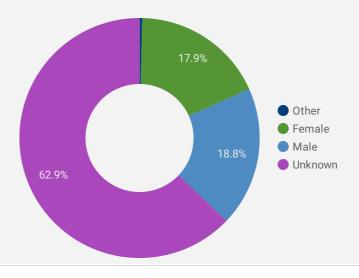


**INTERACTIONS BY AGE GROUP** 



**INTERACTIONS BY GENDER** 

Canada



**ONTARIO** 

869 1

## Source:

Job search data is collected from user interactions with the job finding tools on the www.peelhaltonworkforce.ca website. Location data is collected by Google Analytics and cannot be filtered using the age range, gender or tool filters at the top of the page.

This Employment Ontario service is funded by the Government of Ontario Ce service Emploi Ontario est financé par le gouvernement de l'Ontario.

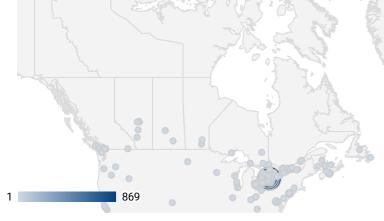
TARIO

Ontario 😵

WEBSITE TRAFFIC BY LOCATION

Group

2.	Mississauga	40	164
3.	Brampton	39	104
4.	Vaughan	5	66
5.	London	3	54
6.	St. Catharines	1	51
7.	Burlington	7	47
8.	Milton	9	22
9.	Caledon	6	21
10.	Oakville	8	19
11.	Orangeville	2	18
12.	Hamilton	8	18
13.	Halton Hills	4	17
14.	Halifax	2	16
15.	Montreal	5	8
16.	Columbus	8	8
17.	Ashburn	7	7
18.	Cambridge	1	7
19.	Markham	3	4
20.	Dublin	3	3
- Aleri	Propostor	1-62/62 <	5





## Workforce Development JOB SEARCH REPORT - SEP 2021

Page 2 of 2 | What kind of jobs are people looking for?

Monthly Users **249** 

