Workforce Development JOB SEARCH REPORT - JULY 2021

Page 1 of 2 | Who are the people looking for work?

Monthly Users 1,527 a 37.3%

FILTER

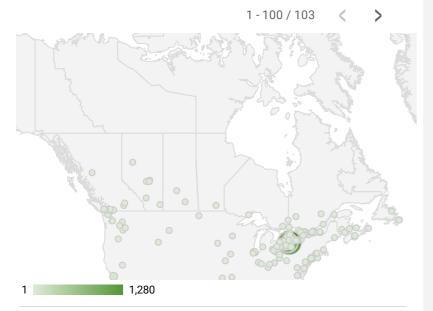
AGE GROUP

GENDER

TOOL

WEBSITE TRAFFIC BY LOCATION

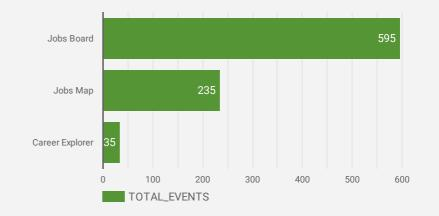
1. Toronto 107 209 2. (not set) 180 191 3. Brampton 39 137 4. Mississauga 32 125 5. Aurora 3 86 6. Teramo 81 81 7. Frankfurt 79 79 8. Brussels 72 72 9. Oakville 13 68 10. Portici 64 64 11. Sydney 62 62 12. Los Angeles 61 61 13. Singapore 60 60 14. Slough 53 53 15. Sao Paulo 51 51 16. Bath 51 51 17. Brisbane 47 47 18. Dublin 45 45 19. Vienna 42 42 20. Aix-en-Provence 42 42 21. Santa Clara 41		City	Users	Pageviews
3. Brampton 39 137 4. Mississauga 32 125 5. Aurora 3 86 6. Teramo 81 81 7. Frankfurt 79 79 8. Brussels 72 72 9. Oakville 13 68 10. Portici 64 64 11. Sydney 62 62 12. Los Angeles 61 61 13. Singapore 60 60 14. Slough 53 53 15. Sao Paulo 51 51 16. Bath 51 51 17. Brisbane 47 47 18. Dublin 45 45 19. Vienna 42 42 20. Aix-en-Provence 42 42	1.	Toronto	107	209
4. Mississauga 32 125 5. Aurora 3 86 6. Teramo 81 81 7. Frankfurt 79 79 8. Brussels 72 72 9. Oakville 13 68 10. Portici 64 64 11. Sydney 62 62 12. Los Angeles 61 61 13. Singapore 60 60 14. Slough 53 53 15. Sao Paulo 51 51 16. Bath 51 51 17. Brisbane 47 47 18. Dublin 45 45 19. Vienna 42 42 20. Aix-en-Provence 42 42	2.	(not set)	180	191
5. Aurora 3 86 6. Teramo 81 81 7. Frankfurt 79 79 8. Brussels 72 72 9. Oakville 13 68 10. Portici 64 64 11. Sydney 62 62 12. Los Angeles 61 61 13. Singapore 60 60 14. Slough 53 53 15. Sao Paulo 51 51 16. Bath 51 51 17. Brisbane 47 47 18. Dublin 45 45 19. Vienna 42 42 20. Aix-en-Provence 42 42	3.	Brampton	39	137
6. Teramo 81 81 7. Frankfurt 79 79 8. Brussels 72 72 9. Oakville 13 68 10. Portici 64 64 11. Sydney 62 62 12. Los Angeles 61 61 13. Singapore 60 60 14. Slough 53 53 15. Sao Paulo 51 51 16. Bath 51 51 17. Brisbane 47 47 18. Dublin 45 45 19. Vienna 42 42 20. Aix-en-Provence 42 42	4.	Mississauga	32	125
7. Frankfurt 79 79 8. Brussels 72 72 9. Oakville 13 68 10. Portici 64 64 11. Sydney 62 62 12. Los Angeles 61 61 13. Singapore 60 60 14. Slough 53 53 15. Sao Paulo 51 51 16. Bath 51 51 17. Brisbane 47 47 18. Dublin 45 45 19. Vienna 42 42 20. Aix-en-Provence 42 42	5.	Aurora	3	86
8. Brussels 72 72 9. Oakville 13 68 10. Portici 64 64 11. Sydney 62 62 12. Los Angeles 61 61 13. Singapore 60 60 14. Slough 53 53 15. Sao Paulo 51 51 16. Bath 51 51 17. Brisbane 47 47 18. Dublin 45 45 19. Vienna 42 42 20. Aix-en-Provence 42 42	6.	Teramo	81	81
9. Oakville 13 68 10. Portici 64 64 11. Sydney 62 62 12. Los Angeles 61 61 13. Singapore 60 60 14. Slough 53 53 15. Sao Paulo 51 51 16. Bath 51 51 17. Brisbane 47 47 18. Dublin 45 45 19. Vienna 42 42 20. Aix-en-Provence 42 42	7.	Frankfurt	79	79
10. Portici 64 64 11. Sydney 62 62 12. Los Angeles 61 61 13. Singapore 60 60 14. Slough 53 53 15. Sao Paulo 51 51 16. Bath 51 51 17. Brisbane 47 47 18. Dublin 45 45 19. Vienna 42 42 20. Aix-en-Provence 42 42	8.	Brussels	72	72
11. Sydney 62 62 12. Los Angeles 61 61 13. Singapore 60 60 14. Slough 53 53 15. Sao Paulo 51 51 16. Bath 51 51 17. Brisbane 47 47 18. Dublin 45 45 19. Vienna 42 42 20. Aix-en-Provence 42 42	9.	Oakville	13	68
12. Los Angeles 61 61 13. Singapore 60 60 14. Slough 53 53 15. Sao Paulo 51 51 16. Bath 51 51 17. Brisbane 47 47 18. Dublin 45 45 19. Vienna 42 42 20. Aix-en-Provence 42 42	10.	Portici	64	64
13. Singapore 60 60 14. Slough 53 53 15. Sao Paulo 51 51 16. Bath 51 51 17. Brisbane 47 47 18. Dublin 45 45 19. Vienna 42 42 20. Aix-en-Provence 42 42	11.	Sydney	62	62
14. Slough 53 53 15. Sao Paulo 51 51 16. Bath 51 51 17. Brisbane 47 47 18. Dublin 45 45 19. Vienna 42 42 20. Aix-en-Provence 42 42	12.	Los Angeles	61	61
15. Sao Paulo 51 51 16. Bath 51 51 17. Brisbane 47 47 18. Dublin 45 45 19. Vienna 42 42 20. Aix-en-Provence 42 42	13.	Singapore	60	60
16. Bath 51 51 17. Brisbane 47 47 18. Dublin 45 45 19. Vienna 42 42 20. Aix-en-Provence 42 42	14.	Slough	53	53
17. Brisbane 47 47 18. Dublin 45 45 19. Vienna 42 42 20. Aix-en-Provence 42 42	15.	Sao Paulo	51	51
18. Dublin 45 45 19. Vienna 42 42 20. Aix-en-Provence 42 42	16.	Bath	51	51
19. Vienna 42 42 20. Aix-en-Provence 42 42	17.	Brisbane	47	47
20. Aix-en-Provence 42 42	18.	Dublin	45	45
	19.	Vienna	42	42
21. Santa Clara 41 41	20.	Aix-en-Provence	42	42
	21.	Santa Clara	41	41



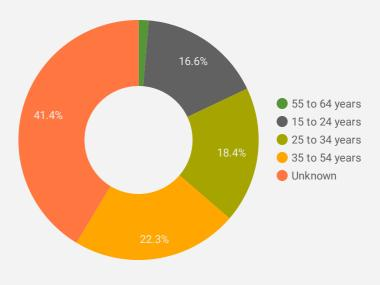
JOB-SEEKER
REFERRALSJob Postings
371Employers
282Services
2

INTERACTIONS BY TOOL

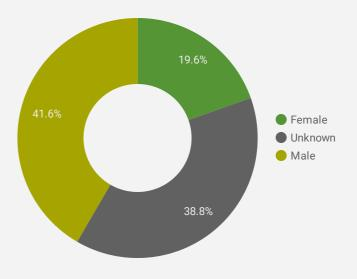
865



INTERACTIONS BY AGE GROUP



INTERACTIONS BY GENDER



Source: Job search data is collected from user interactions with the job finding tools on the connect2jobs.ca website.



Workforce Development JOB SEARCH REPORT - JULY 2021

Page 2 of 2 | What kind of jobs are people looking for?

Monthly Users **1,527 1** 37.3%

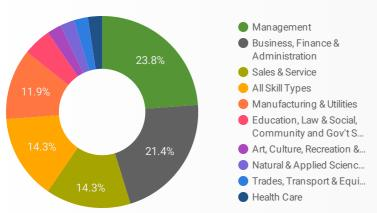
FILTER

AGE GROUP

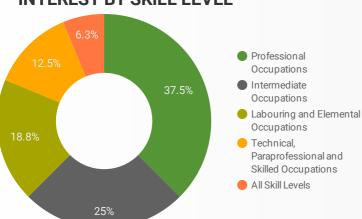
GENDER

TOOL

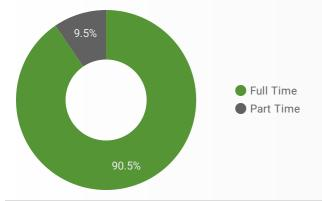
INTEREST BY SKILL TYPE



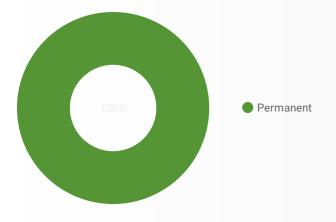
INTEREST BY SKILL LEVEL



INTEREST BY JOB TYPE



INTEREST BY JOB DURATION



TOP EMPLOYERS & AGENCIES

EMPLOYER	POSTINGS +
ROGERS COMMUNICATIONS	14
Kijiji Jobs	12
Switch Health	10
Prodigy Personnel	10
emergiTEL	7
The Pearle Hotel & Spa, Autograph Collection	6
Trillium Health Partners	6
Halton Healthcare	5
Rogers Communications Canada Inc.	5
Kingsridge Medical	4
Bell	4
Randstad	4
Web Hero Services	4
Hamilton Diocese	3
Core-Mark International, Inc.	3

TOP OCCUPATIONS

4-DIGIT NOC CODES	POSTINGS *
Accounting technicians and bookkeepers	73
Transport truck drivers	24
Accounting and related clerks	19
Administrative officers	18
Other customer and information services re	17
Human resources and recruitment officers	15
Administrative assistants	14
Receptionists	13
Home support workers, housekeepers and re	12
Material handlers	11
Computer programmers and interactive me	11
Delivery and courier service drivers	9
Retail salespersons	8
General office support workers	7
Payroll administrators	7